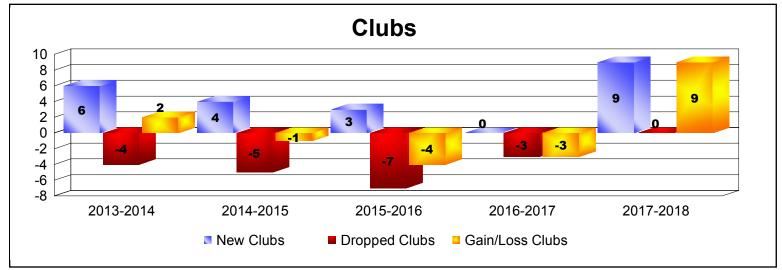
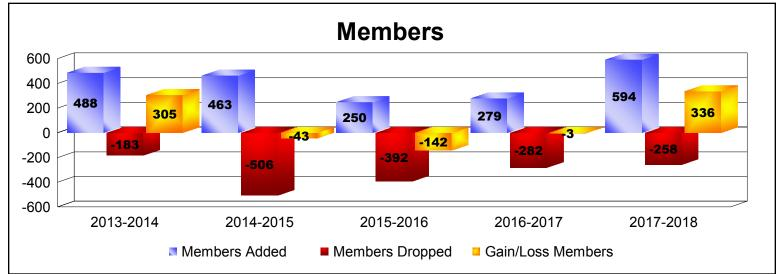
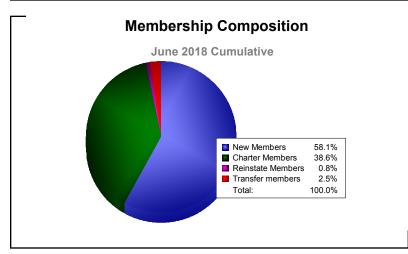
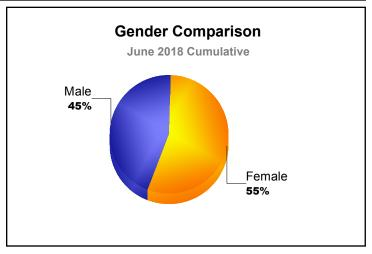
District 301D2 As of June 2018 Cumulative

Year	New Clubs	Dropped Clubs	Gain/ Loss Clubs	New Members	Charter Members	Reinstate Members	Transfer Members	Total Member Added	Total Members Dropped	Gain/ Loss Members
2013-2014	6	-4	2	256	204	26	2	488	-183	305
2014-2015	4	-5	-1	338	101	20	4	463	-506	-43
2015-2016	3	-7	-4	168	68	12	2	250	-392	-142
2016-2017	0	-3	-3	233	12	25	9	279	-282	-3
2017-2018	9	0	9	345	229	5	15	594	-258	336
Average	4	-4	1	268	123	18	6	415	-324	91









MBR0065 Page 1 of 1 8/27/2018 9:28:09AM